

Community Update: Alamo Pintado Bridge Replacement

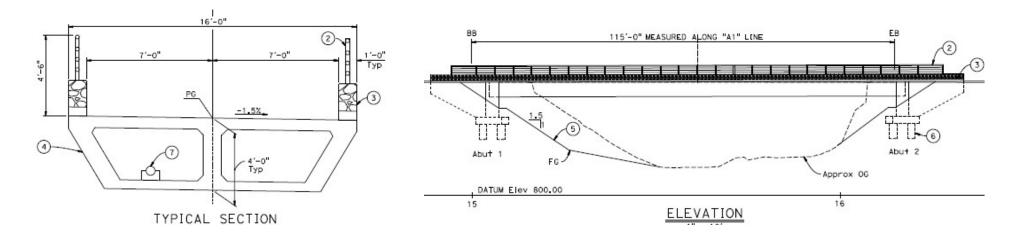
MONDAY, SEPTEMBER 13, 2021 6:00PM TO 7:00PM (WEBEX VIRTUAL MEETING)



WELCOME

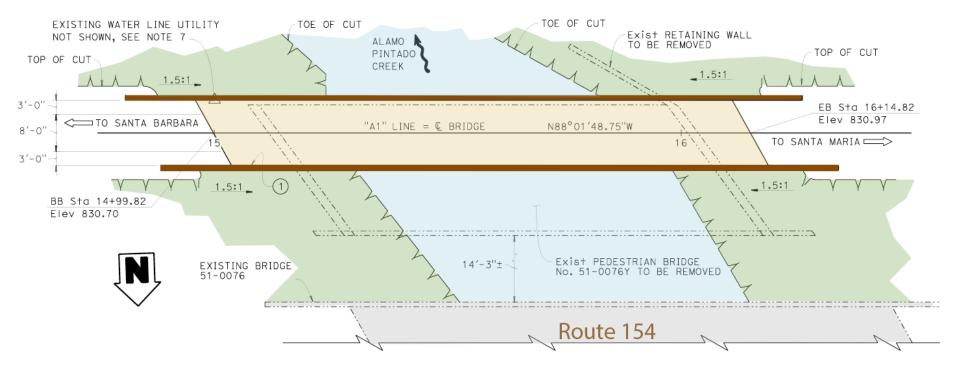


OVERVIEW OF PROJECT



- Single-span concrete bridge, 115 feet long, 16 feet wide, and 4 feet deep
- The bridge railing with salvaged stone, rustic metal railing, and interpretive displays
- Creek restoration including rock rip rap and riparian planting

BRIDGE DESIGN



• The new narrower pedestrian bridge will be 12 feet further away from the existing highway bridge

PLAN VIEW



BRIDGE AESTHETICS







Jack Arches

The underside of the 1912 bridge had a distinctive coffered configuration created by narrow barrel vaulting executed in board formed concrete. These 'jack arches' sprung from concrete encased steel stringers. Semi-circular board formed concrete elements, cast integrally with the jack arches, occurred at regular intervals along the length of the vaulting to support the deck and provide lateral bracing for the arches.

BRIDGING ALAMO PINTADO CREEK

The Alamo Pintado Creek Bridge, built in 1912, was 92-feet long and 24-feet wide. It consisted of three 30-foot spans, anchored on concrete wingwalls and two concrete piers.



Placemaking


n Spanish, Alamo Pintado means' *Painted Cottonwood.*" The creek's name is said to have originate n reference to a large cottonwood tree that once existed along the creek and was carved with ymbols attributed to the native Chumash people.



Masonry bridge railings flanked the road surface. Natural rough-hewn stone specially selected for colors of red, blue, and green. topped a unique curved curb embedded with rounded river cobbles

Craftsmanship



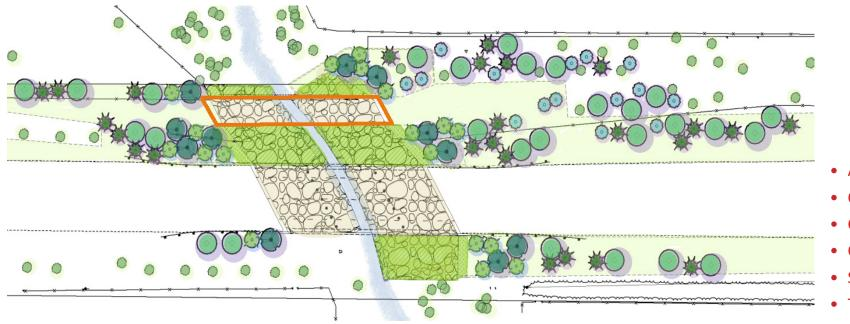


The 1912 bridge and Alamo Pintado Creek in 2021

INTERPRETIVE DISPLAYS



BRIDGE AESTHETICS



- Arroyo Willow
- Coast Live Oak
- Calif Black Walnut
- Cottonwood
- Sycamore
- Toyon

CREEK RESTORATION CONCEPT



TIMELINE AND COST

QUESTIONS?



Thank You! for your interest in the **Alamo Pintado** Creek **Pedestrian Bridge** Project

Project Contact:

Lisa Lowerison, Project Manager lisa.lowerison@dot.ca.gov

Interpretive Displays Contact: Corby Kilmer, Landscape Architect <u>corby.kilmer@dot.ca.gov</u>